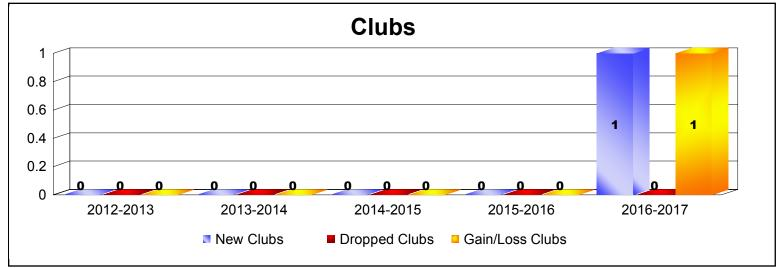
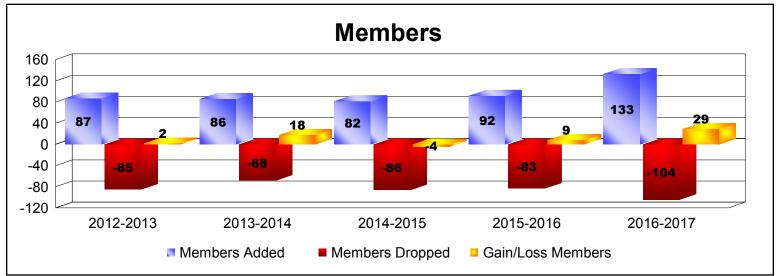
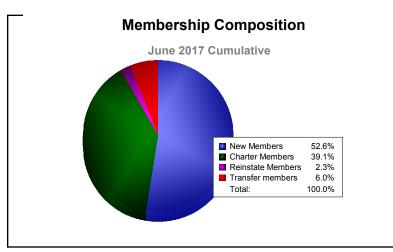
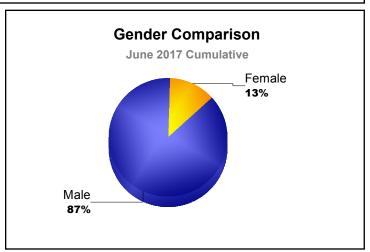
District 111BN As of June 2017 Cumulative

Year	New Clubs	Dropped Clubs	Gain/ Loss Clubs	New Members	Charter Members	Reinstate Members	Transfer Members	Total Member Added	Total Members Dropped	Gain/ Loss Members
2012-2013	0	0	0	83	0	0	4	87	-85	2
2013-2014	0	0	0	80	0	0	6	86	-68	18
2014-2015	0	0	0	77	0	1	4	82	-86	-4
2015-2016	0	0	0	81	0	2	9	92	-83	9
2016-2017	1	0	1	70	52	3	8	133	-104	29
Average	0	0	0	78	10	1	6	96	-85	11









MBR0065 Page 1 of 1 7/21/2017 12:50:52PM